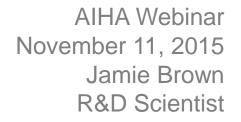


Choosing the Right Adsorbent for your Thermal Desorption Gas Chromatography Applications







© 2015 Sigma-Aldrich Co. All rights reserved.

Topics Discussed:

Adsorbents for Thermal Desorption

- Single-Bed & Multi-Bed Tubes
- Characteristics
 - Mesh Size
 - Surface Area
 - Temperature Limits

Active Sampling Conditions

SIGMA-ALDRICH

- Flow Rate
- Sample Volume
- Back Pressure
- Humidity

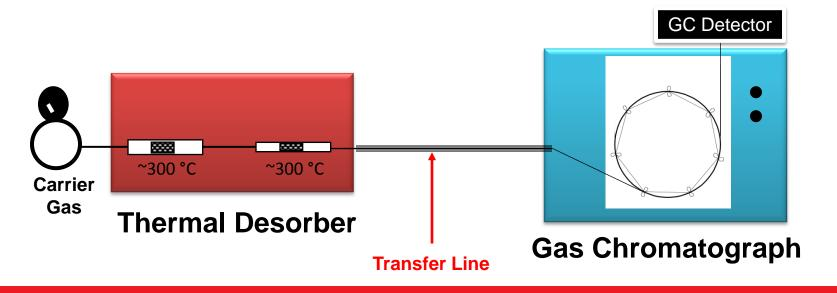
Thermal Desorption For Industrial Hygiene

- Advantages of Using Thermal Desorption
- NIOSH 2549 "Thermal Desorption Screening Method"
- Overview of Passive Sampling Options

What is Thermal Desorption?

A sample preparation technique for gas chromatography.

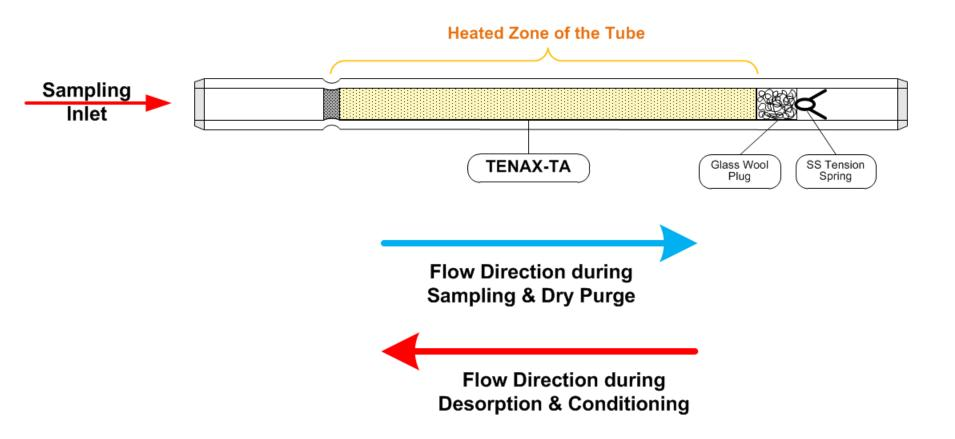
- The sample is collected onto an adsorbent packed glass or stainless steel tube. The sample is concentrated on the adsorbents.
- The packed tube is heated (Thermal) and the compounds are released into the carrier gas (Desorption) where they are swept onto the GC column and analyzed by the gas chromatograph.



SIGMA-ALDRICH

Single-Bed Thermal Desorption Tube

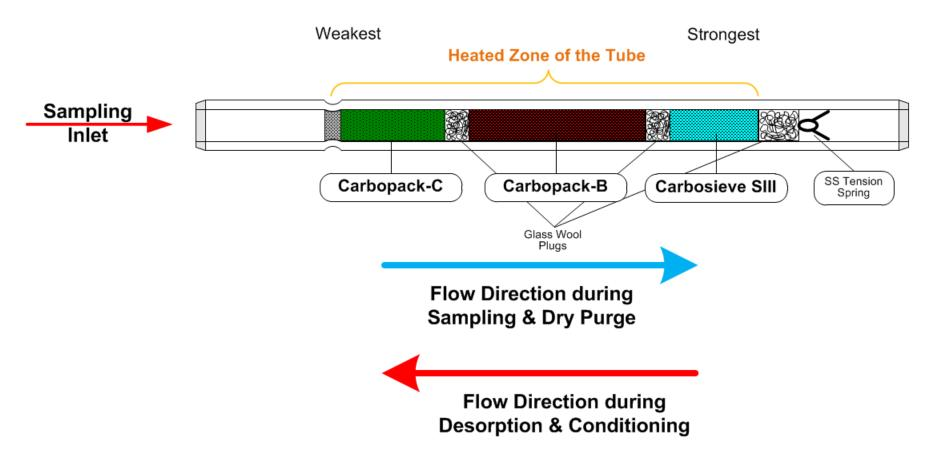
Single-Bed Tube (Tenax® TA)



SIGMA-ALDRICH®

Multi-Bed Thermal Desorption Tube

3-Bed Tube (Carbotrap® 300)



Glass vs. Stainless Steel Tubes

Glass

Advantages

- Glass can be more inert
- Can see the adsorbent(s)
- Glass frit in the inlet keeps the adsorbents in place

Disadvantages

Tubes can break

Stainless Steel

Advantages

- Tubes will not break
- I.D. typically larger- allows higher flow rates
- Amendable to Passive Sampling

Disadvantages

• Cannot see the adsorbent(s)



Adsorbent Characteristics for Thermal Desorption

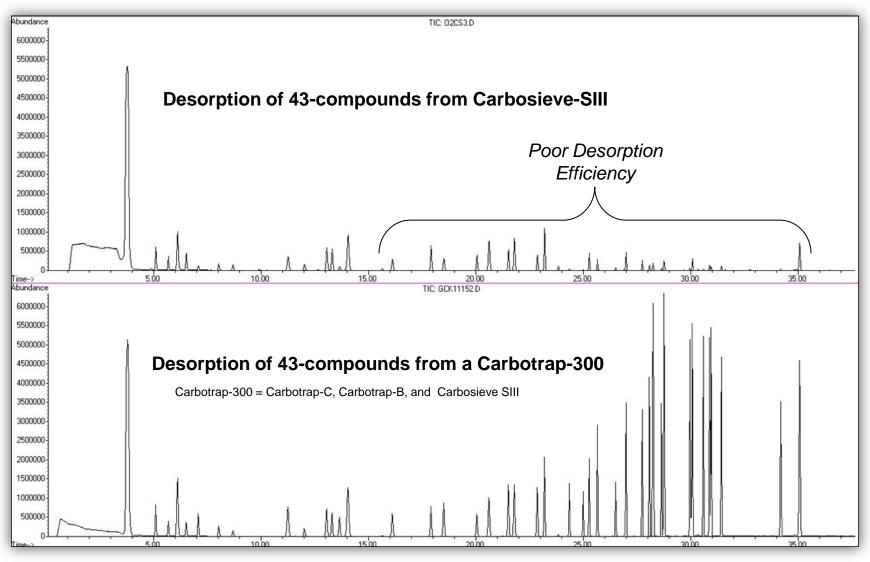
- Able to retain & release the compounds of interest
- Able to withstand high temperatures ~ 300°C
- Low background levels
- Low metal content
- Hydrophobic

Desirable

- Consistent mesh size
- Consistent density
- Low shrinkage
- Low amount of fines



Will the strongest adsorbent work for everything?



SIGMA-ALDRICH®

Terms Defined

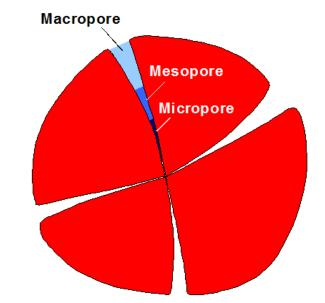
Surface Area:

- Surface Area provides a general idea of the adsorbent strength, but it doesn't provide the whole picture. Other characteristics such as: pore size, pore shape, and porosity can also play a role in the adsorbent's ability to retain and release different compounds.
- General Rule: The higher the surface area value, the stronger the adsorbent. However when the surface area is >800 m²/g, the size and shape of the pore becomes more important.

Terms Defined (cont.)

Pore Size:

- Macropores: > 50 nm diameter
- Mesopores: between 2 and 50 nm diameter
- Micropores: < 2 nm diameter



Molecules cannot access pores smaller than their size

Adsorbent Types used in Thermal Desorption



Porous Polymers

Tenax®-TA

- The most popular adsorbent used in thermal desorption
- Maximum temperature: 350 °C
- Recommended desorption temp: 300 °C
- Recommended conditioning temp: 320 °C
- Methanol not retained (Good for spiking tubes with liquid calibration standards)

Typical Characteristics

- Granular Tan in color
- Surface area: 35 m²/g
- Hydrophobic





Porous Polymers (cont.)

PoraPak[™]-N, Chromosorb®-106, HayeSep®-D

- Relatively low maximum temperatures: 225-290 °C
- Recommended desorption temp: 200 °C
- Recommended conditioning temp: 210 °C
- Typically has higher background levels than other adsorbents

Typical Characteristics

- Spherical Light Yellow in color
- Surface area: 500 to 800 m²/g
- Hydrophobic



SIGMA-ALDRICH

Graphitized Carbon Blacks

Carbotrap[®] and Carbopack[™]

- Maximum temperature: 400 °C
- Recommended desorption temp: 330 °C
- Recommended conditioning temp: 350 °C
- Methanol not retained by most of them

Typical Characteristics

- Granular Flat Grey/Black in color
- Surface area: 5 to 240 m²/g
- Designed to retain and release mid to large molecular weight compounds
- Hydrophobic
- High Purity Low Background



SIGMA-ALDRICH

Adsorptive Strength of Graphitized Carbon Blacks



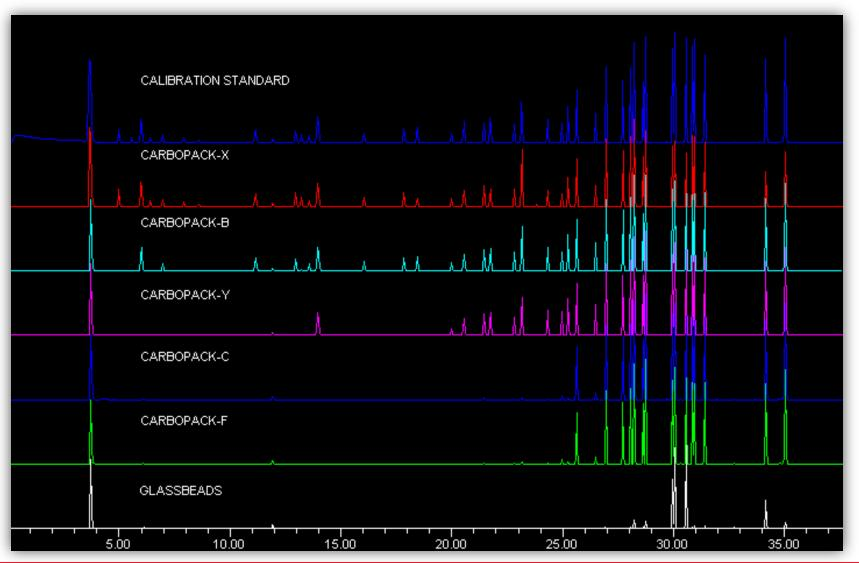
Carbopack F 5 m²/g Weakest Carbopack C 10 m²/g Carbopack Y 24 m²/g Carbopack B 100 m²/g Carbopack Z 220 m²/g Carbopack X 240 m²/g Strongest



Relative Adsorption Strength



Graphitized Carbon Blacks



SIGMA-ALDRICH®

Carbotrap vs. Carbopack – What is the Difference?

It's only the size of the adsorbent particles.

- Carbotrap = 20/40 mesh
- Carbopack = 40/60, 60/80, 80/100, and 100/120 mesh



Standard Test Sieves

Mesh Size	(mm)	Example	Large
20	0.850	•	
40	0.425	•	
60	0.250	•	
80	0.180	•	
100	0.150	•	•
120	0.125	•	Small



Carbon Molecular Sieves

Carbosieve® and Carboxen®

- Maximum temperature: 400 °C
- Recommended desorption temp: 330 °C
- Recommended conditioning temp: 350 °C
- Methanol is retained

Typical Characteristics

- Spherical (*Carbosieve-G is granular)
- Shiny/Dull Black in color
- High surface area 400 to 1500 m²/g
- Designed to retain and release small molecular weight compounds



Adsorptive Strength of Carbon Molecular Sieves

Relative Adsorption Strength



Carbosieve-G $(1160 \text{ m}^2/\text{g})$ Carboxen-1012 (1500 m²/g) Carboxen-564 $(400 \text{ m}^2/\text{g})$ Carboxen-1000 (1200 m²/g) Carboxen-1001 (500 m²/g) Carboxen-569 (485 m^2/g) Carboxen-1003 (1000 m²/g) Carboxen-1018 (675 m²/g) Carbosieve-SIII (975 m²/g) Carboxen-1021 (1160 m²/g)

Weakest

Strongest


SIGMA-ALDRICH

Other Adsorbents

Glass Beads 5 m²/g ("good pre-filter")

Adsorbents rarely used for Thermal Desorption

- Petroleum Charcoal
- Coconut Charcoal
- Silica Gel
- Molecular Sieves (Zeolites)



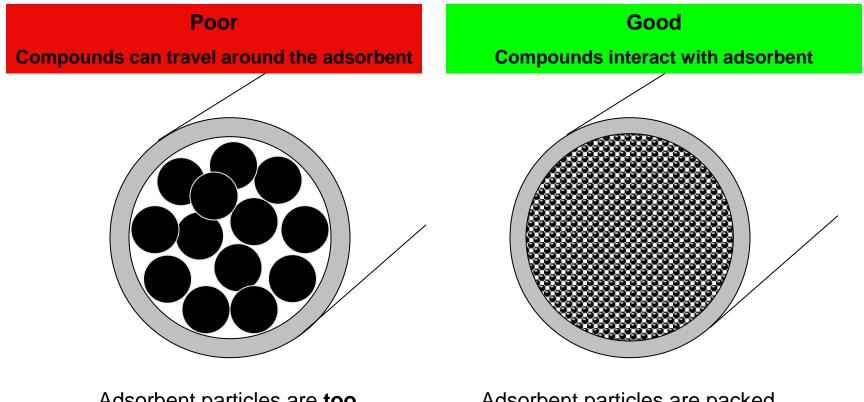


Adsorbent Mesh Size



Does Adsorbent Mesh Size Matter ?

Mesh Size vs. the Tube Inside Diameter



Adsorbent particles are **too large** for this diameter of tube.

Adsorbent particles are packed in the tube **uniformly.**



What Mesh Size to Use?

Ratio of the Adsorbent Particle Diameter to the Tube Internal Diameter

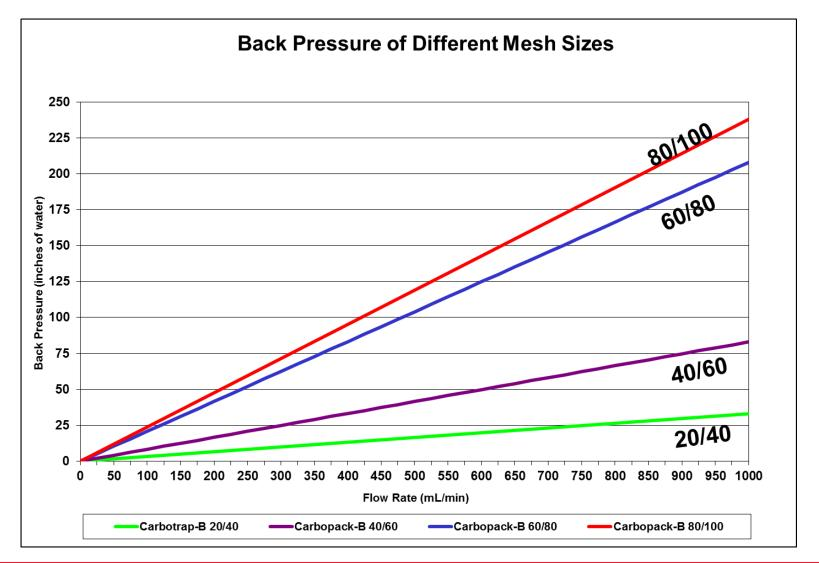
Best ratio is between 0.10 to 0.25

		Tu		
Mesh Size	1 mm	2 mm	4 mm	5 mm
10	2.00	1.00	0.50	0.40
20	0.85	0.43	0.21	0.17
40	0.43	0.21	0.11	0.09
60	0.25	0.13	0.06	0.05
80	0.18	0.09	0.05	0.04
100	0.15	0.08	0.04	0.03

 $Ratio = \frac{Particle Size (mm)}{Tube I.D. (mm)}$

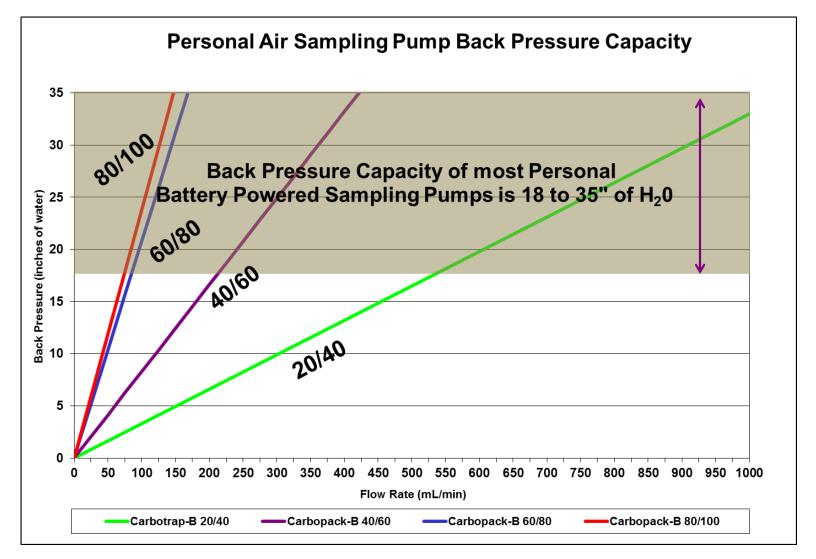
Mesh Size is too large >0.26 - Channeling may occur Mesh Size is within range >0.10 <0.25 - Optimum Ratio Mesh Size is smaller than required <0.10 - Excessive back pressure

Mesh Size - How it affects Back Pressure



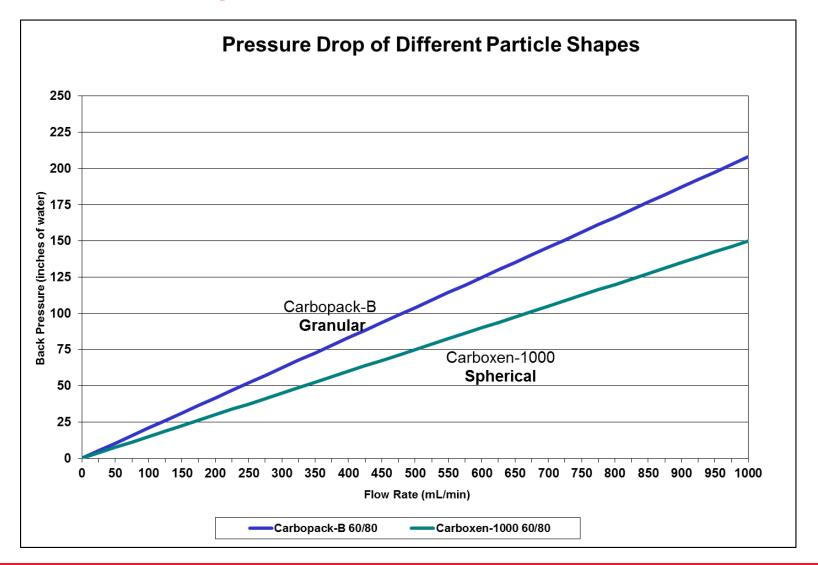
SIGMA-ALDRICH®

Mesh Size - Air Sampling Pump Capacity





Shape of the Adsorbent Particle



SIGMA-ALDRICH®

Flow Rate and Sample Volume



Sampling Flow Rates (Good Starting Point)

Typically range is between 10 and 250 mL/min.

• A good starting flow rate is 50 mL/min.





Sample Collection Volume

Recommended Sample Volumes:

Single Bed Tubes using Hydrophobic Adsorbents

• 1 - 10 Liters

Multi-Bed Tubes using Carbon Molecular Sieves

• 1 - 5 Liters

Sample Flow Rate x Sampling Time = Sampling Volume

Humidity and Thermal Desorption



Humidity Problems

Problems During Sampling:

- Water vapor can be retained by the adsorbent.
- Can mask the available sites of the adsorbent.
- Can in (some cases) displace the compounds.

Problems During Analysis:

- Water vapor can alter split flow ratios during desorption.
- Can create chromatographic separation issues.
- Can blow out the FID flame.
- Reduces the vacuum of an MS detector.





How much water is in the air ?



Absolute Humidity (mg/L)

Air	% Relative Humidity								Air		
Temp (°C)	10%	20%	30%	40%	50%	60%	70%	80%	90%	100%	Temp (°F)
40 °	5	10	15	20	26	31	36	41	46	51	104°
35°	4	8	12	16	20	24	28	31	36	40	95°
30°	3	6	9	12	15	18	21	24	27	30	86°
25°	2	5	7	9	12	14	16	18	21	23	77 °
20°	2	3	5	7	9	10	12	14	16	17	68°
15°	1	3	4	5	6	8	9	10	12	13	59°
10°	1	2	3	4	5	6	7	8	8	9	50°
5°	1	1	2	3	3	4	5	5	6	7	41°
0°	0	1	1	2	2	3	3	4	4	5	32°

Figures are based an atmospheric pressure of 760mm Hg



Humidity



Silica gel is hydrophilic and will retain ~40% of its own weight in water. Why silica gel is not typically used for thermal desorption applications.

Some adsorbents are more hydrophobic than others.

Tenax, Carbopack, and Carbotrap are very hydrophobic and virtually no water will be retained on them while sampling in humid conditions.

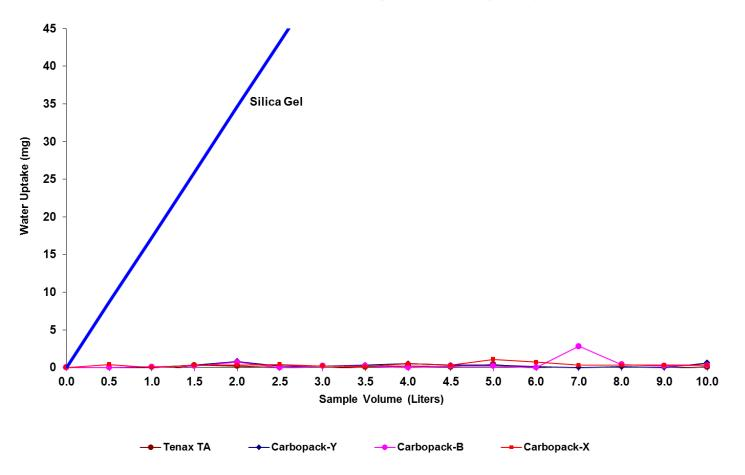
Carbon Molecular Sieves are still classified as hydrophobic.

At high humidity some water is retained, but the bond made with the water is weak. It can be driven off at ambient temperatures using a dry purge prior to analysis.

Water vapor retained by Carbopack(s) & Tenax-TA

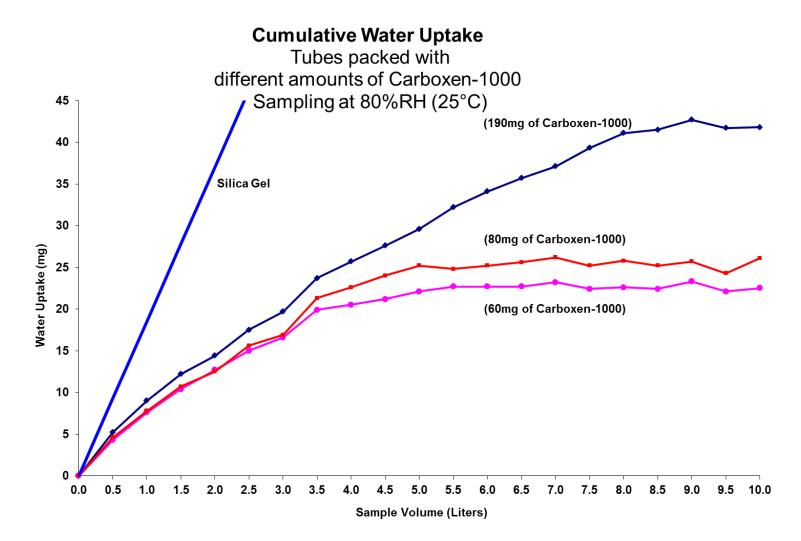
Cumulative Water Uptake

Sampling at 75%RH (25°C)



SIGMA-ALDRICH®

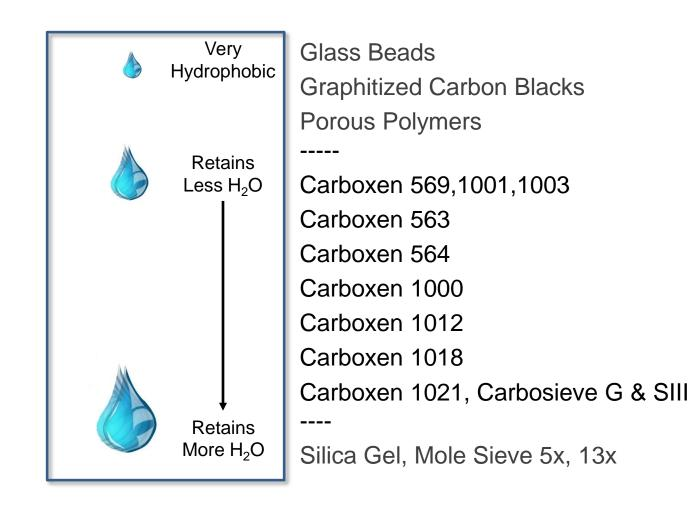
Water vapor retained by Carboxen-1000



SIGMA-ALDRICH®

© 2015 Sigma-Aldrich Co. All rights reserved.

Relative Hydrophobicity



SIGMA-ALDRICH®

Dry Purging prior to Analysis

The key to dry purging is to allow enough (dry) gas to pass through the tube and carry the water away. But too much dry purge can actually start to push the compounds of interest through the adsorbent (i.e., breakthrough).

Recommended Dry Purge Volumes:

- Tenax and Carbotrap(s) typically only need 0.25 Liter, regardless of humidity level.
- Carbosieve, and Carboxen(s) adsorbents may need 0.5 to 3 Liters, depending on absolute humidity level.



Practical way to determine what dry purge volume is needed

- 1. Before sampling, Weigh the adsorbent tube and record its tare weight.
- After sampling, reweigh the tube. If the difference is greater than 1 mg - dry purge is required.
- **3.** Purge the tube with clean nitrogen or helium at ~50 mL/min.
- 4. After 0.5 Liter has passed through, remove the tube, and reweigh the tube.
- 5. Repeat every 0.5 Liter until the tube weight is within 1 mg of its tare weight prior to sampling.

Most GC systems can handle up to <1 mg (1μ L) of water if the thermal desorber is splitting some of the sample.

SIGMA-ALDRICH

Thermal Desorption For Industrial Hygiene





Advantages of Using Thermal Desorption "Compared to Solvent Desorption"

- Wider range of analytes can be collected on a single tube
 - Multiple Adsorbent Beds can be packed in the same tube
- Thermal desorption offers more sensitivity than solvent extraction
 - Typically 2 3 orders of magnitude (since no solvent dilutions occurs)
- Desorption efficiency are typically <95%
- No hazardous extraction solvents are required
- No solvent interference during analysis
- Cost savings tubes are reusable
- Sample prep is automated by the thermal desorber
- Both Active and Passive Sampling Tubes are available

NIOSH 2549 for Volatile Organic Compounds

NOISH 2549 is an active air sampling method that uses a multibed adsorbent tube.

- Aromatic & Aliphatic Hydrocarbons
- Chlorinate Hydrocarbons
- Ketones & Alcohols
- Glycol Ethers
- Terpenes
- Acetates
- Aldehydes

	VOLATILE	E ORGANIC COMP	OUNDS (SCR	EENING)	2549	
FORMULA	see Table	1 MW: see Table 1	CAS: see 1	able 1	RTECS: see Table	
METHOD: 2549, Issue 1 EVALUATIO			ON: PARTIAL		Issue 1: 15 May 1996	
OSHA: NIOSH: varies ACGIH:	with compound		PROPERTIES:	See Table 1		
SYNONYMS:VO	DCs; See individua	l compounds in Table 1				
SAMPLING			MEASUREMENT			
SAMPLER:	(multi-bed sort graphitized ca	SORPTION TUBE pent tubes containing bons and carbon molecular [See Appendix])	TECHNIQUE:	CHROMATO	ERMAL DESORPTION, GAS IROMATOGRAPHY, MASS ECTROMETRY	
			ANALYTE:	See Table 1	ee Table 1	
FLOW RATE:	0.01 to 0.05 L/min		DESORPTION:	Thermal deso	hermal desorption	
VOL-MIN: -MAX:	1L 6L		INJECTION VOLUME:	Defined by de Appendix)	efined by desorption split flows (See ppendix)	
SHIPMENT: Ambient in storage containers SAMPLE STABILITY: Compound dependent (store @ -10			TEMPERATURE-DESORPTION -DETECTOR (MS): -COLUMN:		280 °C 35 °C for 4 min; 8 °C/min to 150 °C, 15 °C/min to	
BLANKS:	1 to 3 per set				300 °C	
ACCURACY			CARRIER GAS:	Helium		
			COLUMN:		DB-1, 0.25-mm ID, 1.0-µm quivalent	
		not applicable not applicable	CALIBRATION:		tion based on mass spectra ation and computerized librar	
OVERALL PRECISION \$,r): not applicable			RANGE:	not appli	rahle	
ACCURACY: not applicable		not applicable	ESTIMATED LOD	not applicable 100 ng per tube or less		
		PRECISION (S.):	not applicable			

APPLCABILITY: This method has been used for the characterization of environments containing mixtures of volatile organic compounds. (See Table 1). The sampling has been conducted using multi-bed thermal desorption tubes. The analysis procedure has been able to identify a wide range of organic compounds, based on operator expertise and library searching.

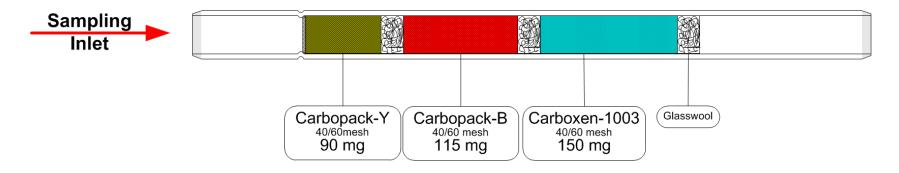
INTERFERENCES: Compounds which coelute on the chromatographic column may present an interference in the identification of each compound. By appropriate use of background subtraction, the mass spectrometrist may be able to obtain more representative spectra of each compound and provide a tentative identity (See Table 1).

OTHER METHODS: Other methods have been published for the determination of specific compounds in air by thermal desorption/gas chromatography [1-3]. One of the primary differences in these methods is the sorbents used in the thermal desorption tubes.



Tube Configuration Specified in NIOSH 2549

Carbotrap-349



This adsorbent configuration will retain & release a wide range of compounds.

Flow Rate to use : 10 to 50 mL/min Sample Volume to collect: 1 to 6 Liters

Passive Sampling Options for Thermal Desorption






SIGMA-ALDRICH[®]

How it works (Passive Sampling)

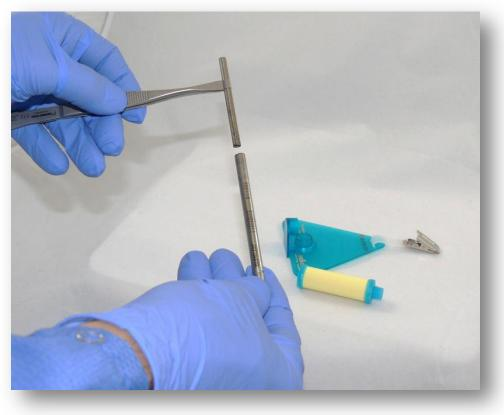
The air sample is collected by the natural movement of the contaminant molecules across a concentration gradient of the air gap and onto the adsorbent. (Fick's Law)





Radiello (RAD-145)

After sampling, the RAD 145 adsorbent cartridge is placed in an empty stainless steel thermal desorption tube for analysis.





Tubes are Analyzed on a Thermal Desorber





Other IH Methods Related to Thermal Desorption

ASTM D6196 – Standard Practice for Selection of Sorbents, Sampling, and Thermal Desorption Analysis Procedures for Volatile Organic Compounds in Air

ISO-16017 – (parts 1 and 2) Indoor, Ambient and Workplace Air -- Sampling and analysis of volatile organic compounds by sorbent tube/thermal desorption/capillary gas chromatography

Health and Safety Executive Methods:

MDHS 72 – Volatile organic compounds in air, using pumped solid sorbent tubes by thermal desorption and gas chromatography,

MDHS 80 – Volatile organic compounds in air, using diffusive solid sorbent tubes by thermal desorption and gas chromatography.

Conclusions

There are three main types of adsorbents used in thermal desorption:

- Porous Polymers
- Graphitized Carbon Blacks (GCB)
- Carbon Molecular Sieves (CMS)

There are several factors to consider when choosing an adsorbent:

- Single Bed, or Multi-Bed Tubes
- Range of compounds to be sampled
- Sampling flow rate
- Sample volume
- Dry Purge volume

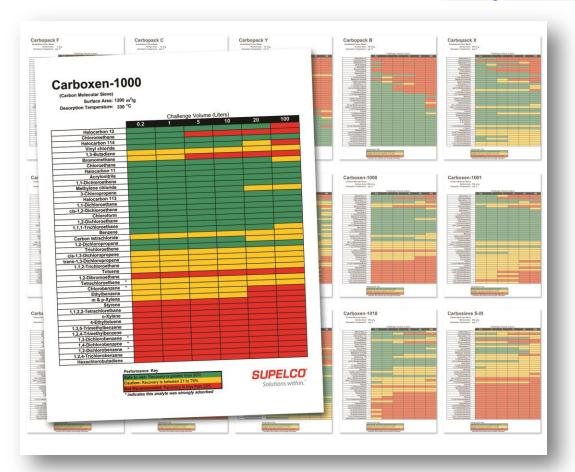
There are several options for available for Passive Sampling



Adsorbent / Thermal Desorption Literature (cont.)

"A Tool for Selecting an Adsorbent for Thermal Desorption"

www.sigmaaldrich.com/air-monitoring



SIGMA-ALDRICH®

Trademarks

Carbotrap®, Carbopack™, Carboxen®, Carbosieve®, - Sigma Aldrich Co LLC, USA

Chromosorb® - Imerys Minerals California, Inc., USA

HayeSep® - Hayes Separations, USA

- PoraPak[™] Waters Associates, USA
- Radiello[™] Fondazione Salvatore Maugeri IRCCS, Italy

Tenax® - Buchem B.V., Netherlands

Acknowledgments





Solutions within.[™] Bellefonte, Pennsylvania USA

SIGMA-ALDRICH®



Q&A

Follow up questions on thermal desorption or air monitoring?

Contact:

Jamie.Brown@sial.com Kristen.Schultz@sial.com



View the complete portfolio of Air Monitoring products, find product literature, and more at: <u>www.sigmaaldrich.com/air-monitoring</u>