## REAL-TIME IH SYSTEMS: PRESENT AND FUTURE



WHEN YOU NEED TO BE SURE

### LET'S SET THE STAGE FOR THE DISCUSSION



- Computing
  - Who saw Personal Computers evolving to today in 1980.
    - We can do on our smart phones what we did on the first PCs faster and easier
    - When is the last time you hand wrote a report.
  - What was a key to this Microprocessors
- Communications
  - Who saw phones evolving to today in 1990.
    - We can call almost anywhere in the world on a battery operated device with no cords or strings
    - When was the last time you used a land line phone
  - What was a key to this Cellular Technology
- Internet
  - Who saw Internet and its impact evolving to today in 1993
    - We have information at our fingertips on smart phones
    - When is the last time you stamped a letter and mailed it or used a Fax machine?
    - When is the last time you went to a library to do research?
    - When is the last time you used a printed map?
  - What was a key to this WWW Software, Computers and now Speed – Fiber Optics

# Key Seminar Objectives




- Real-Time and IH Sampling
  - Defining Real-Time
  - Advantages
  - Key Elements in IH
- What is available today and what drove the changes a trip back in time
  - Comparing 1980 to today
    - Understanding the technology drivers (internal and external)
- The Next Generation Platform
  - Understanding how all the pieces fit
  - How you and IH fit

# Key Learning Objectives



- Real-Time and IH Sampling
  - Defining Real-Time
  - Advantages
  - Key Elements in IH
- Understand what is available today and what to expect in the near future by
  - Looking back in time and examine how IH Real Time technology has advanced to today
    - The Regulatory Drivers
    - The Technology Drivers
- Gain insight to the Future of Real Time Technology and its impact on our daily activity
  - Projecting forward based on what we learned from looking back
    - The Regulatory Drivers
    - The Technology Drivers


# **REAL TIME and IH Sampling**



- Real-Time is getting data results as they occur
  - Ex: Looking at your phone and checking the time

VS

# **REAL TIME and IH Sampling**



- Sampling and waiting for results from a lab
  - Ex: Pulling air through a collection media, submit samples to a lab and receive the result at some specified TAT
  - A delay in data

# Key Learning Objectives



- Real-Time and IH Sampling
  - Defining Real Time
  - Advantages
  - Key Elements in IH
- Understand what is available today and what to expect in the near future by
  - Looking back in time and examine how IH Real Time technology has advanced to today
    - The Regulatory Drivers
    - The Technology Drivers
- Gain insight to the Future of Real Time Technology and its impact on our daily activity
  - Projecting forward based on what we learned from looking back
    - The Regulatory Drivers
    - The Technology Drivers

# Advantages - The desire for real-time data



- If we took a survey, most of us would rather have instant access to valid data as needed vs waiting on results
  - Advantages
    - Simpler process with fewer potential errors
    - Trouble Shooting Tool
      - Instant evaluation of factors
    - Immediate corrective action
      - Immediate measure of corrective action working

# Key Learning Objectives



- Real-Time and IH Sampling
  - Defining Real Time
  - Advantages
  - Key Elements in IH
- Understand what is available today and what to expect in the near future by
  - Looking back in time and examine how IH Real Time technology has advanced to today
    - The Regulatory Drivers
    - The Technology Drivers
- Gain insight to the Future of Real Time Technology and its impact on our daily activity
  - Projecting forward based on what we learned from looking back
    - The Regulatory Drivers
    - The Technology Drivers

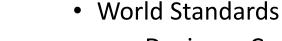
# Key Elements for use of Real-Time Systems

- Regulatory Compliance
  - Devices should be accepted as "compliant"
    - Meet detection limits
    - Accuracy
    - Specificity
  - Screening applications may not require true "compliance"
- Performance
  - Devices have to meet "user" requirements
    - User Interfaces
      - Display
      - Data storage
      - Ease of use
- Cost Effective
  - Dependent on application

# Key Elements for use of Real-Time systems

- Regulatory Compliance
  - Devices should be accepted as "compliant"
    - Meet detection limits
    - Accuracy
    - Specificity
  - Screening applications may not require true "compliance"
- Performance
  - Devices has to meet "user" requirements
    - User Interfaces
      - Display
      - Data Storage
      - "Ease of use"
- Cost Effective
  - Dependent on application

## Key Elements for Use of Real-Time Systems



- **Devices Conform** 
  - Acceptance as a Standard against the Acceptable Goal
  - Becoming Global
- Screening
  - Methods that assist in diagnosing or locating source(s) causing noncompliance



European Agency

at Work





# Key Elements for Use of Real-Time Systems

- Regulatory Compliance
  - Devices should be accepted as "compliant"
    - Meet detection limits
    - Accuracy
    - Specificity
  - Screening applications may not require true "compliance"
- Performance
  - Devices have to meet "user" requirements
    - User Interfaces
      - Display
      - Data Storage
      - "Ease of use"
- Cost Effective
  - Dependent on application

### Key Elements for Use of Real Time Systems



- User Interfaces
  - Display
  - Data storage
  - "Ease of use"



# Key Elements for Use of Real-Time Systems

- Regulatory Compliance
  - Devices should be accepted as "compliant"
    - Meet detection limits
    - Accuracy
    - Specificity
  - Screening applications may not require true "compliance"
- Performance
  - Devices has to meet "user" requirements
    - User Interfaces
      - Display
      - Data Storage
      - "Ease of use"
- Cost Effective
  - Dependent on application

#### Cost Effective

#### Model 405 nm NO₂/NO/NOx Monitor™

Direct Measurement of NO<sub>2</sub> by Absorbance FEM-Approved for NO<sub>2</sub> Compliance Monitoring



NITROGEN DIOXIDE / CAS# 10102-44-0

The Model 405 nm No<sub>2</sub> Monitor ("nm" for "nanometer" and for "No<sub>4</sub> Monitor") is designed for the direct measurement of atmospheric nitrogen dioxide (NO<sub>2</sub>), nitric oxide (NO) and total reactive oxides of nitrogen (NO<sub>4</sub> = NO + NO<sub>2</sub>) in the concentration range 0-10,000 ppb (0-10 ppm) for NO<sub>2</sub> and 0-2,000 ppb (0-2 ppm) for NO with high precision and accuracy. In this instrument NO<sub>2</sub> is measured directly by absorbance at 405 nm, NO is measured by selective conversion with -100% efficiency using the highly selective reaction of NO with ozon.



Rental: \$1500/Week Accurate - PPB Real Time

#### Nitrogen Dioxide Gas Detectors (NO<sub>2</sub> Detectors)



Nitrogen dioxide (NO2) is an extremely toxic byproduct of the burning of hydrocarbons. Major sources of NO2 are internal combustion engines (diesel engines), and thermal power stations. Other sources of nitrogen dioxide include petroleum and metal refining, electricity generation from coal-fired power stations, other manufacturing industries, and wastewater treatment plants. Regardless of industry or application, Industrial Scientific offers a wide range of nitrogen dioxide gas detection instruments including the Tango<sup>™</sup> TX1 and GasBadge® Pro single-gas detectors, the Ventis<sup>™</sup> Pro Series, Ventis<sup>™</sup> MX4, MX6 iBrid<sup>™</sup> multi-gas detectors, as well as the Radius <sup>™</sup> BZ1 Area Monitor.



Rental: \$200/Week Accurate – PPM, w interferences Real Time



Rental: \$50/Sample Accurate - PPB Lab Results

### Key Seminar Objectives



- Real-Time and IH Sampling
  - Defining Real Time
  - Advantages
  - Key Elements in IH
- Understand what is available today and what drove the changes – a Trip back in time –
  - Comparing 1980 to Today
    - Understanding the Technology Drivers (Internal and External
- The Next Generation Platform
  - Understanding how all the pieces fit.
  - How you and IH Fit

# 1980 vs Now for Total Particulate Area Sampling

- 1980 Need pre-weighed filter from a lab that had a traceable balance, a lab where RH and temp are controlled and a means of generating a report and sending it to us. So let's go through the steps
  - 1. Filter arrives from lab careful do not contaminate.
  - 2. Make sure our pump is charged in order to do the sampling for our duration (batteries were light years behind technology at this point vs. where they are today, rechargeable)
  - 3. Get out your calibrator a rotameter or even worse blah blah blah
  - 4. Now run the sample as is designed.
  - 5. Complete your sampling event -
  - 6. Fill out your chain of custody on a piece of paper that has headers and rows
  - 7. Drop off or ship the chain, samples, blanks etc to the lab
  - 8. Lab needs for 48 hour equilibration of filters
  - 9. Lab uses balance and QA process to generate the data total particles per volume.
  - 10. Important to note there is no size fraction done at this time although we could have added a device to do that but it adds a severe level of complexity
  - 11. Lab gets the data done and QA checked and is ready to send you your report BY FAX(maybe FedEx) if in a hurry or by mail if not.
  - 12. You now have a report with data you can transcribe into your report with your typewriter.

- Now This time Real-Time.
  - 1. Make sure instrument is calibrated
  - 2. Make sure unit is charged
  - **3.** Turn power button on
  - 4. Take readings near instantly
  - 5. Download data for document with multiple points of data

# 1980 vs Now for Total Particulate Area Sampling

- 1980 Need pre-weighed filter from a lab that had a traceable balance, a lab where RH and temp are controlled and a means of generating a report and sending it to us. So let's go through the steps
  - 1. Filter arrives from lab careful do not contaminate.
  - 2. Make sure our pump is charged in order to do the sampling for our duration ( batteries were light years behind technology at this point vs. where they are today, rechargeable)
  - 3. Get out your calibrator a rotameter or even worse blah blah blah
  - 4. Now run the sample as is designed.
  - 5. Complete your sampling event -
  - 6. Fill out your chain of custody on a piece of paper that has headers and rows
  - 7. Drop off or ship the chain, samples, blanks etc to the lab
  - 8. Lab needs for 48 hour equilibration of filters
  - 9. Lab uses balance and QA process to generate the data total particles per volume.
  - Important to note there is no size fraction done at this time although we could have added a device to do that but it adds a severe level of complexity
  - Lab gets the data done and QA checked and is ready to send you your report – BY FAX(maybe fedex) if in a hurry or by mail if not.
  - 12. You now have a report with data you can transcribe into your report with your Typewriter.

- Now This time Real-Time.
  - 1. Make sure instrument is calibrated
  - 2. Make sure unit is charged
  - 3. Turn power button on
  - 4. Take readings near instantly
  - Download data for document with multiple points of data

#### 1980 vs Now - Confined Space

- 1980 Ok there are some Oxygen meters and a squeeze bulb explosivity meter – two devices – O2 meter and a Sniffer which you squeeze the bulb. No real way to measure CO and H2S. Odor was the last piece.
  - 1. Make sure instruments are calibrated
  - 2. Make sure unit is charged
  - 3. Turn power buttons on
  - 4. Take readings prior to entry
  - 5. Have an attendant keep an eye on occupants

- Now Automated Web Based Automation Chargin and Calibration station. Datalog auto
  - **1.** Turn power button on
  - Automatic pump turns on and you can drop sampling hose into environment. Take readings instantly including H2S and CO.
  - **3.** Take Readings prior to entry and allow to run the entire time of entry.
  - **4.** Now there are remote monitoring that allows for remote attendants.

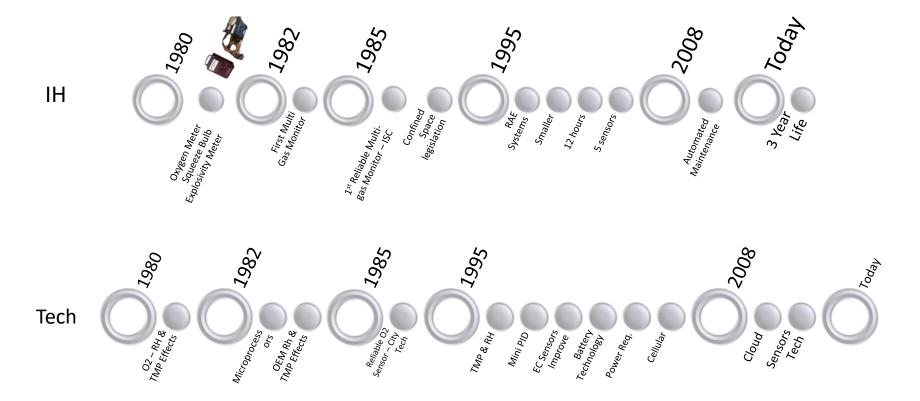
# 1980 vs now - Confined Space

- 1980 Ok there are some Oxygen meters and a squeeze bulb explosivity meter – two devices – O2 meter and a Sniffer which you squeeze the bulb. No real way to measure CO and H2S. Odor was the last piece.
  - 1. Make sure instruments are calibrated
  - 2. Make sure unit is charged
  - 3. Turn power buttons on
  - 4. Take readings prior to entry
  - 5. Have an attendant keep an eye on occupants

Now – Automated Web Based Automation Charging and Calibration station. Data log auto

- 1. Turn power button on
- 2. Automatic pump turns on and you can drop sampling hose into environment. Take readings instantly including H2S and CO.
- 3. Take Readings prior to entry and allow to run the entire time of entry.
- 4. Now there are remote monitoring that allows for remote attendants.

#### Particles and Confined Space

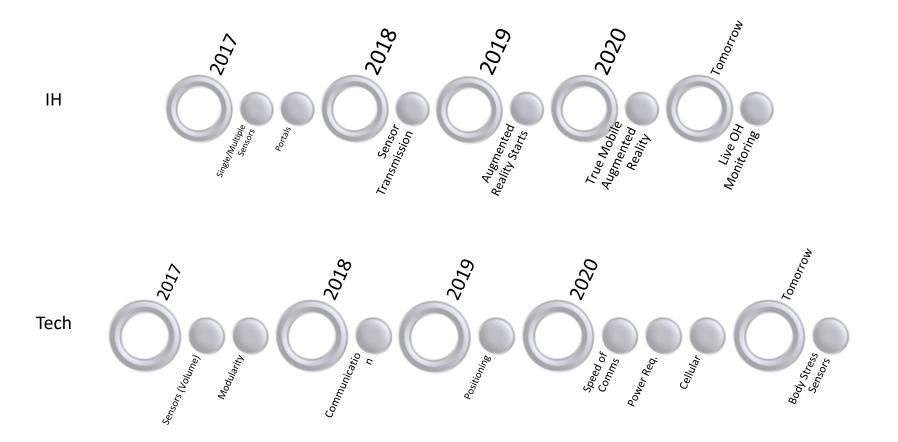


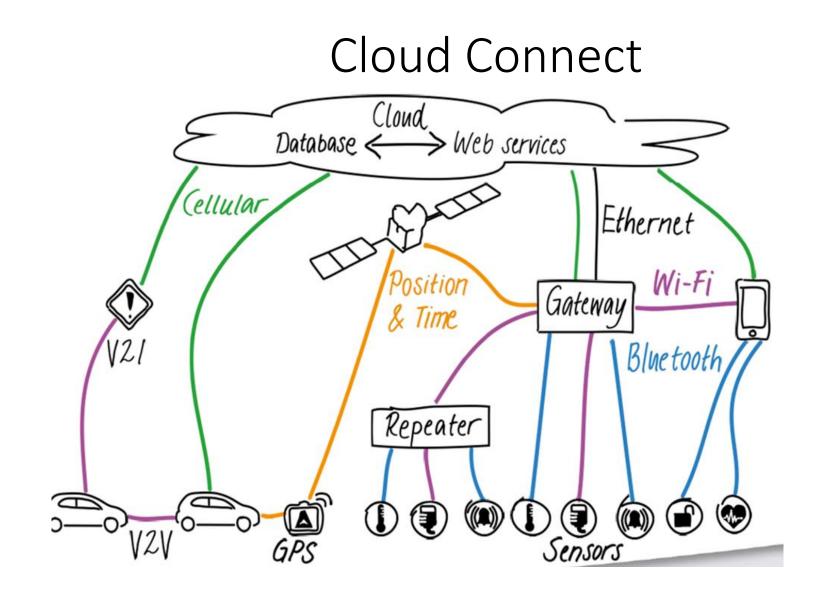
### Key Seminar Objectives

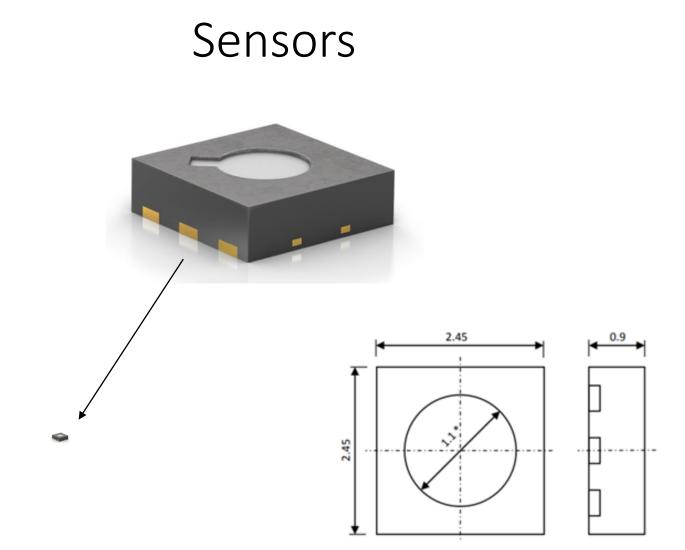


- Real-Time and IH Sampling
  - Defining Real Time
  - Advantages
  - Key Elements in IH
- Understand what is available today and what drove the changes a Trip back in time –
  - Comparing 1980 to Today
    - Understanding the Technology Drivers (Internal and External
- The Next Generation Platform
  - Understanding how all the pieces fit
  - How you and IH fit

#### **Projecting Forward**







#### Modularity







#### Communication Ignites the Fire



#### Optimized, single-mode LTE category 1 connectivity solution certified for use on the Verizon Wireless network

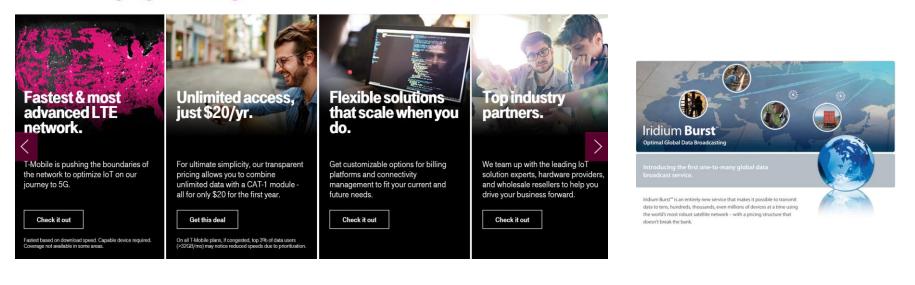
The VZ1200 EZLinkLTE module is the first, alLin-one, single-mode LTE category 1 (CAT 1) module certified compliant with Verizon Wireless Open Network specifications, operating on LTE bands 4 and 13 VZ1200 is based on Sequans CAT 1 Calliope LTE Platform, a member of Sequans' StreamliteLTE™ family of LTE chipset products for the Internet of Things. It can be easily paired with a GNSS solution for asset and IoT tracking. VZ1200 comprises Sequans' Calliope LTE Platform and all other elements necessary for a complete LTE modem system. These include an LTE-optimized transceiver, a complete dual-band RF front-end for bands 4 and 13, key interfaces, all in a single compact package. VZ1200 also includes Sequans' carrierproven LTE protocol stack, an IMS client, and a comprehensive software package for over-the-air device management and packet routing. VZ1200 supports VoLTE and is compatible with Linux. Android, Windows and a wide range of embedded and real-time OSes.

Applications





#### Changing the IoT game on the best network for data.



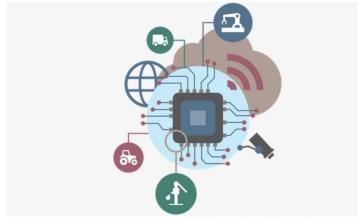
#### Communication

#### Verizon launching nationwide LTE Cat M1 network for IoT

by Monica Alleven | Mar 30, 2017 11:55am

+

f



Cat M1 is a new class of LTE chipset designed for sensors. Image: Verizon

It's no longer about when LTE Category M1 will be widely available. Verizon announced that it will launch the first nationwide commercial 4G LTE Cat M1 network tomorrow.

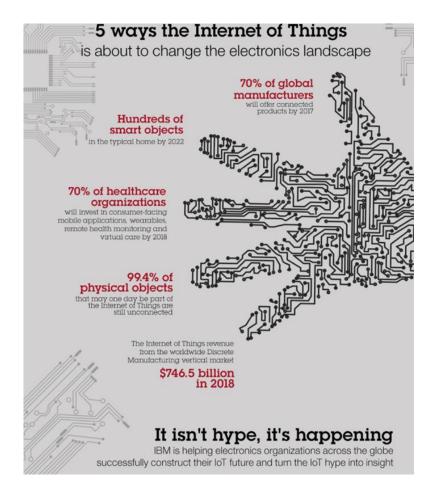
It's a game changer, according to the company, representing a new class of LTE chipset designed for sensors running on data plans as low as \$2 per month per device, with customized options available for bulk activations and volume purchases.

Now

3-5 years 5G

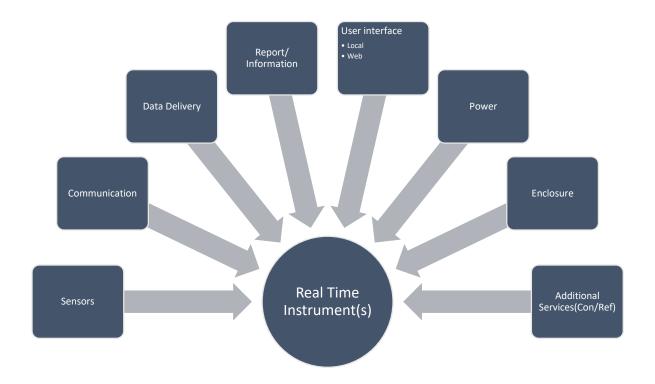


#### The Volume



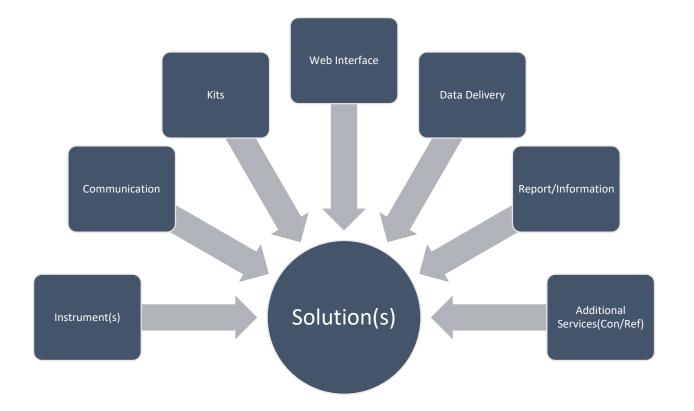
### Real-Time Solution Design Elements:

Product development process - each one of these needs to be studied

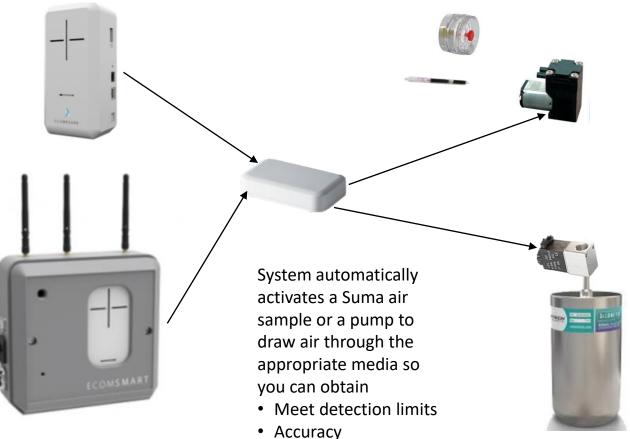


#### Product/Service Design Elements:

Business model process - each one of these needs to be detailed

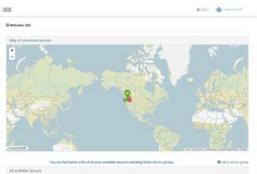


### Perhaps Best Solution is a Combination of Real-Time and Sampling Kits



Specificity

#### User Interfaces



hate	Atoms	C Lost sprinter	
W Takes Ar Durity Station /1	-	March 21, 2017, 12 FT p.M.	
8(2-6-14) 000000		March 22, 2017, 13 Ph p.m.	O Hall server to group

Battery &	Temp 19.325 dog C	<sup>RH</sup> 48.616	Pressure 999.244 mbar	со 686.436 <sub>ppb</sub>	COV 136.343 ppb eq. isobutylene	coz 1143.46 ppm
PMP 1.541 ug/m3	Tor_in 0.0 Boot					
mor information						
Status	1 m m					
Last updated on Senal number Comment	6C2-N-XW-0000009					
	6C2-N-XW-0000009		~~~~~		Parameters     Banery     Hun     Temp     Temp     Tenp     To,in     Cov     Cov	
Send number Comment Also 200 000 000 000 000 000 000 000 000 00	6C2-N-XW-0000009		~~~~~~	Anco	Buttery Hut Hut Temp Hut Pressure Torjin Co Co Co Measurements	from the last
Senial number Comment 400 000 000 000 000 000 000 000 000 00	C2 N 504 0000000     Senoor Cartradge # EC			Anco	Buskeyy PAUP PAUP Pressure Pressure Cop Cop Cop Measurements	

	0.444
	. воон
# 84*	0 50
to active 497	e <sup>₩00</sup> 6.3
# 11	@ 1024
a determined	0 4
A 10	

#### More Information

Ron McMahan

SGS Galson

Phone: +1 512.897.5230

Ronald.McMahan@sgs.com

www.sgs.com, www.sgsgalson.com

#### WWW.SGS.COM



WHEN YOU NEED TO BE SURE